

# ScanBox

Optical 3D Measuring Machine for Efficient Production Control



## **Table of Contents**





### ScanBox

# Using Optical 3D Metrology in the Industry

Automated quality assurance processes play a central role for economic success in the production environment. They ensure that sources of error can be identified at an early stage and necessary correction measures can be implemented. The ScanBox optical measuring machine is the ideal solution for efficient quality control in the production process of both small and large parts.

The standardized ScanBox systems compare all of a part's actual 3D coordinates with the CAD model or the specifications from the measurement plan and create inspection reports right at the production plant. The optical measuring machines come in 11 different models for different applications and part sizes – from locking hooks to complete car bodies – and enable fast and highly precise automated measurements.

The systems deliver accurate and traceable results, guarantee high throughputs, and are easy to operate thanks to an intuitive user interface and the virtual measuring room (VMR), i.e., the central control and measurement planning software. This makes ScanBox an all-in solution that covers all process steps – from programming to automated digitization to inspection and reporting.



#### **Accelerated measuring times**

Particularly for parts with complex geometries or freeform surfaces, the full-field measurement with ScanBox is faster than the traditional measurement by 50-80%.

#### **Easy operation**

It takes just a few clicks in the virtual measuring room (VMR) to plan your measuring procedures and execute them fully automated.

#### **Numerous applications**


The various ScanBox machines for different part sizes are complete systems that can be directly integrated into production, saving routes, time and costs.

#### **Effective analysis tool**

Strong combination of hardware and software: ScanBox covers all process steps from programming to automated digitization to inspection and reporting.

#### **Outstanding performance in numerous industries**

ScanBox has established itself worldwide as the preferred measuring system for production control in a wide range of industries, such as automotive, aerospace or energy.



# **ATOS Technology**

Each ScanBox comes with an ATOS sensor. The high-resolution optical digitizers assist customers worldwide in increasing product quality, optimizing processes and thus making production more efficiently.



# Advantages for the entire workflow

**Inspection planning:** The CAD data set is imported together with the corresponding measurement plan. The measurement principles stored in the measurement plan are automatically assigned to the inspection features. The report can also be prepared offline in advance.

Process-reliable and runtime-optimized: The Smart Teach functionality in the virtual measuring room simplifies the creation of robot programs. Measurement positions are automatically updated whenever the CAD model or single elements are modified.

**Burn-in procedure:** The measuring programs created are read in once-off with the help of an automated process. The robot approaches the measurement positions and defines individual measurement parameters at the real component.

**Serial measurement:** The measurement programs can be used for additional part testing. Due to the parameter-based software design, changes to the CAD data and the measurement plan can be easily updated with the touch of a button.

**Reporting with a single click:** Once inspection is complete, the results can be compiled into a customized report with photos, tables, diagrams, text, and graphics.



#### **High detail resolution**

Small geometries such as locking hooks or catches for injection-molded parts are digitized in ScanBox 4105 with the optical ATOS Q 3D scanner. ATOS Q is available in two versions with different camera resolutions (12M and 8M). The accuracy, the resolution, and the measuring area are fully customizable. Five precision lenses that cover measuring areas of various sizes are available. All this allows for measuring the smallest details with a size of tenths of millimeters.

#### Easy to use

The ScanBox 4105 optical measuring machine can be programmed and controlled via an intuitive user interface, the so-called Kiosk Interface. Shop floor workers do not require any expert knowledge for operation. After the part has been inserted, the measuring program is selected, and the measurement is started at the touch of a button.

#### Plug & Play

As the optical measuring machine needs a default  $100-240 \,\mathrm{V}$  power supply and only weighs approx. 900 kg, the compact and mobile system can be set up almost everywhere. Four wheels allow for easy repositioning of ScanBox 4105 in the shop floor. The sliding door is designed so as to enable loading with a crane.





	ScanBox 4105
Dimensions	1600 × 1200 × 2100 mm
Max. part size	Ø 500 mm
Max. part weight	100 kg
Opening width	685 mm
Sensor compatibility	ATOS Q



#### **Digital assembly**

In the electric engine, stator and rotor must be precisely aligned to each other. With the help of the digital assembly, this can already be simulated and tested previously. The aim is to analyze the accuracy of fit of the measured parts.

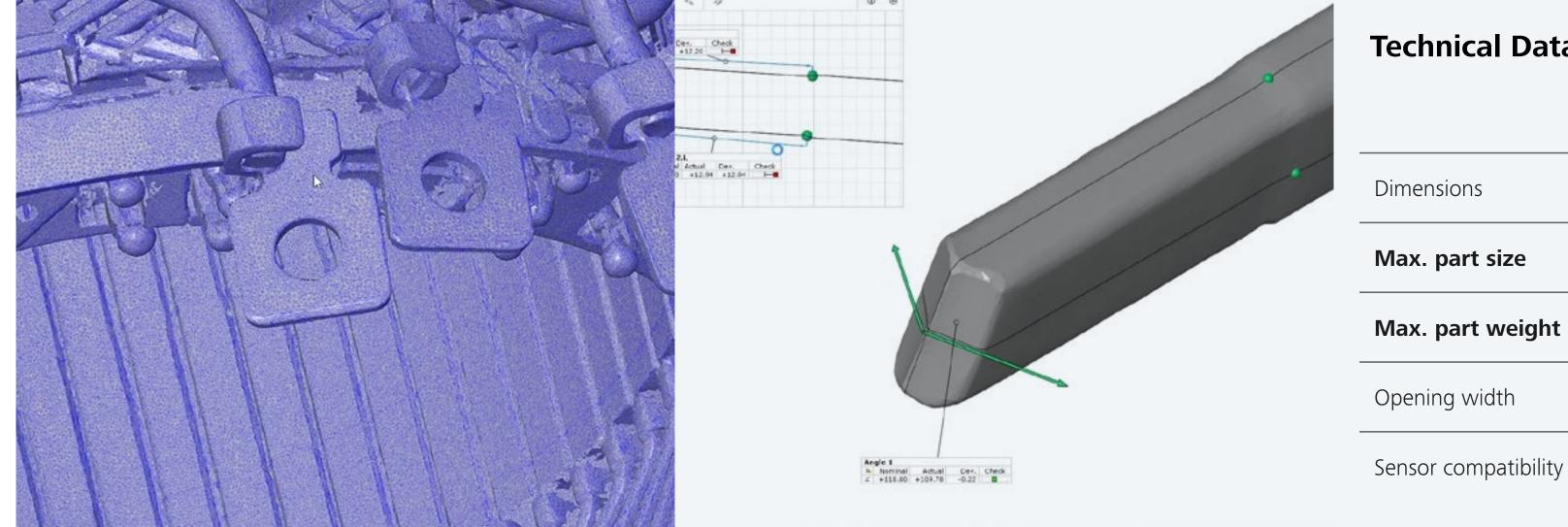
#### **Trend analysis**

Based on the automatic trend analysis, you can identify deviations from the ideal model at an early stage. This helps you to quickly detect changes in previous production steps by continuous measurement. Consequently, you can develop necessary corrections and implement them in previous production steps.

#### **Digital geometric twin**


While a stator is inspected for cracking, deformations of the winding basket or the connection points, bendings, displacements and the roundness of the inner cylinder, among others, the hairpin inspection focuses on features such as deformations at the ends of the hairpin or the bending and edging process.





	ScanBox for eMotors	
Dimensions	1600 × 1200 × 2100 mm	
Max. part size	Ø 500 mm	
Max. part weight	100 kg	
Opening width	685 mm	
Sensor compatibility	ATOS Q for eMotors	





## Modular system

A functional design ensures efficient workflows and optimum ergonomics. The series comprises three models. The individual components are identical and therefore offer ideal possibilities for upgrading to different layouts.

#### **Optical serial measurement**

All models of ScanBox Series 5 were designed for quality assurance and serial monitoring within production. ScanBox 5110 allows for inspecting parts with up to 1,000 mm in size, i.e., complex airfoils, fans, or blisks.

In ScanBox 5120 and 5130, larger hang-on parts such as hoods or trunk lids or battery modules are measured. These ScanBox systems are also frequently used in casting and forging applications, such as the inspection of cast parts, sand cores, and models.





ScanBox 5110 D<sup>1</sup>



ScanBox 5120 D<sup>1</sup>



ScanBox 5110 LC<sup>2</sup>



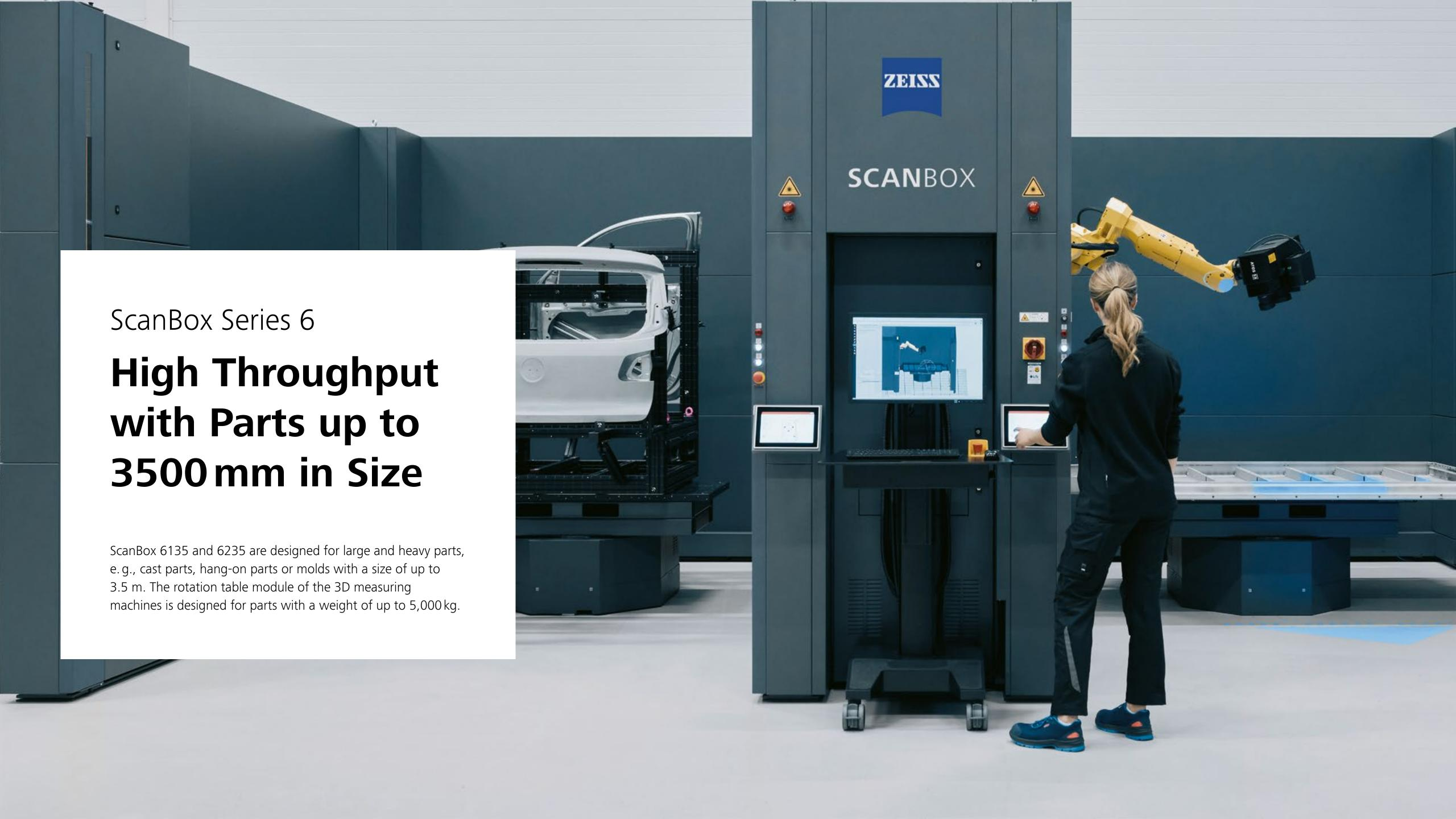
ScanBox 5120 LC<sup>2</sup>



ScanBox 5130 LC<sup>2</sup>

	ScanBox 5110 D/LC	ScanBox 5120 D/LC	ScanBox 5130 LC
Dimensions	2200 × 2850 × 3050 mm (D) <sup>1</sup> 2200 × 3550 × 3050 mm (LC) <sup>2</sup>	3600 mm × 3550 mm × 3050 mm (D) <sup>1</sup> 3600 mm × 4250 mm × 3050 mm (LC) <sup>2</sup>	4300 mm × 4250 mm × 3050 (LC) <sup>2</sup>
Max. part size	Ø 1000 mm	Ø 2000 mm	Ø 3000 mm
Max. part weight	2000 kg³	2000 kg <sup>3</sup>	2000 kg <sup>3</sup>
Opening width	950 mm (D) 1000 mm (LC)	2100 mm (D) 2400 mm (LC)	3100 mm (LC)
Sensor compatibility	ATOS 5 for Airfoil, ATOS 5 <sup>4</sup>	ATOS 5, ATOS 5 for Airfoil	ATOS 5

<sup>&</sup>lt;sup>1</sup> D: Door; <sup>2</sup> LC: Light Curtain; <sup>3</sup> the allowed application weight may be restricted by the selected rotation table plate; <sup>4</sup> final setup check required.





#### **High throughput**

Parts and fixtures can be set up on changing pallets outside of the ScanBox Series 6 system. This results in a high throughput of parts and is ideally suited for serial production.

#### Loading and measuring at the same time

The two working areas of ScanBox 6235 are able to be operated separately. This way, loading and measuring can be carried out at the same time. Both working areas and the rotation tables are designed for parts with a size of up to 3,500 mm, e.g., doors or trunk lids. Automatic doors ensure the safe operation of both working areas.

#### Fast part change

Hang-on parts such as trunk lids and doors can be measured faster with the multi-part fixture because the fixture does not have to be changed. Using the Human Machine Interface (HMI), the fixture can be easily positioned so that it is possible to exchange parts at the front.





	ScanBox 6135	ScanBox 6235	
Dimensions	4500 × 4500 × 3250 mm	7665 × 4500 × 3250 mm	
Max. part size	Ø 3500 mm	Ø 3500 mm	
Max. part weight	5000 kg	2 × 5000 kg	
Opening width	2850 mm	2850 mm	
Sensor compatibility	ATOS 5, ATOS 5X	ATOS 5, ATOS 5X	





#### **Quality assurance for large parts**

The ScanBox system measures metallic side panels and hang-on parts for automotive vehicles with a size of up to 6 m. The full-field measuring data enable the analysis of hole patterns, trimmings and character lines. Heavy and large parts for other applications can also be measured and inspected with ScanBox Series 7. Special designs make it possible to measure parts of 10 m in size. The rotation table working area of ScanBox 7260 allows for measuring medium-sized parts.

#### **Modular layout**

Uniform construction components and the modular setup of ScanBox Series 7 and 8 enable a demand-oriented ScanBox extension both within Series 7 and up to Series 8.

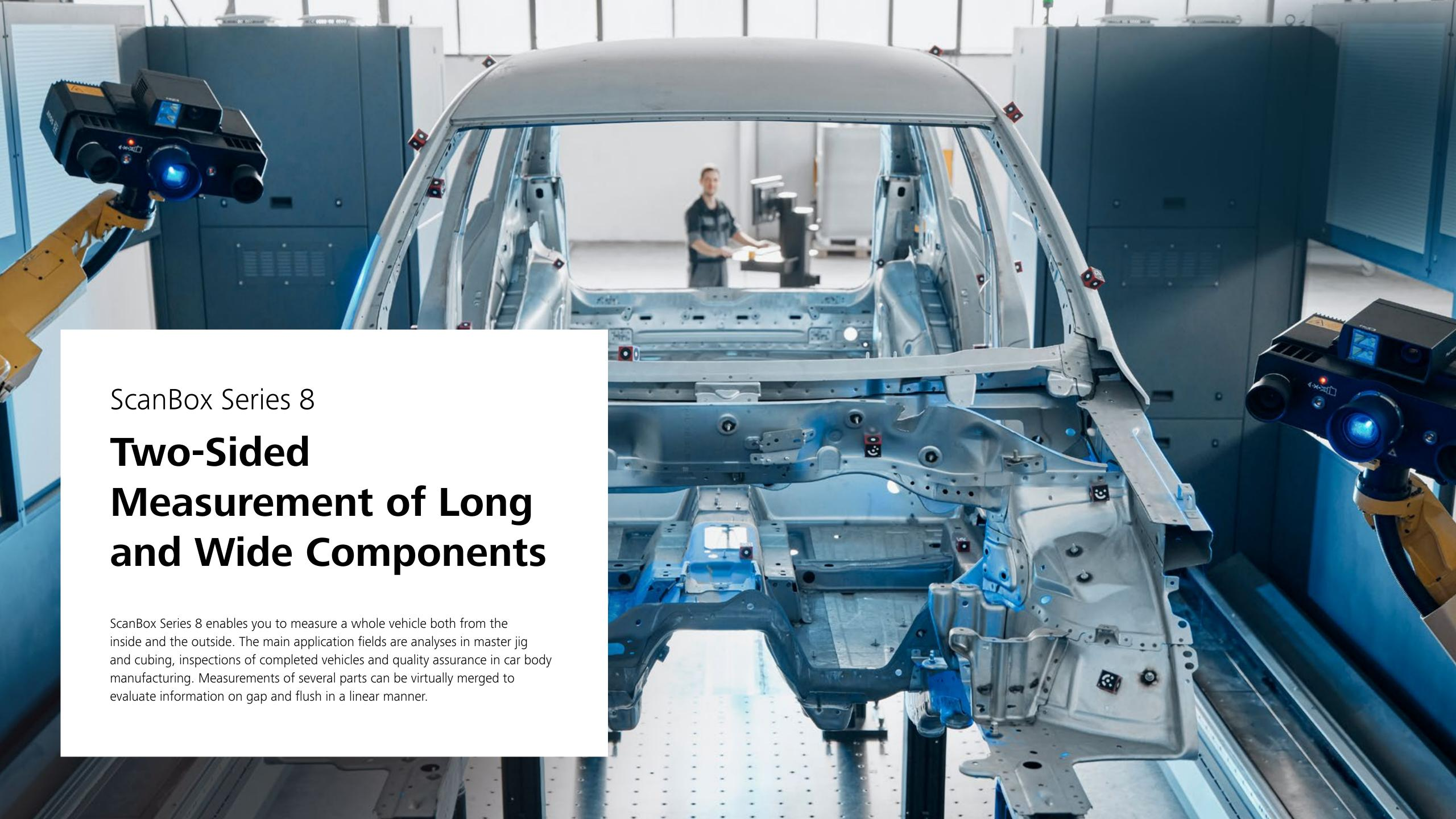
#### 8-axis kinematics

The 8-axis kinematics – a combination of a horizontal rail, a vertical lift and an articulated robot – guarantees for smooth full-field measurements of large and heavy parts. Thanks to 8 degrees of freedom, the ATOS sensor is very flexible in its positioning and measures 3D data of the smallest details in practically no time.





	ScanBox 7160	ScanBox 7260
Dimensions	4750 × 10150 × 3900 mm	8750 × 10150 × 3900 mm
Max. part size	6000 × 2500 mm	6000 × 2500 mm, rotation table up to Ø 3000 mm
Max. part weight	unlimited	unlimited, rotation table up to 2000 kg
Opening width	3050 mm	3050 mm, rotation table 3400 mm
Sensor compatibility	ATOS 5, ATOS 5X	ATOS 5, ATOS 5X



#### **Loading concept**

ScanBox Series 8 can be loaded with a driverless sandwich panel transport system including a track system, drive computer, and safety technology. The automatic loading system guarantees for the fast, repeatable and precise positioning of car bodies in the optical 3D measuring machine. Alternatively, the parts can also be transported to the respective rotation table working area by transport cart, pallet truck, crane or forklift truck.

#### **Automated scanning in duplex operation**

The two 8-axis kinematics allow for a smooth full-field measurement of particularly large assemblies. The double robot mode ensures the synchronous, coordinated use of two robots in the measuring cell. In this process, a joint data set of measurements is created, as the double robot mode is carried out in a shared coordinate system. Depending on individual requirements, the two robots of ScanBox Series 8 are also able to measure two different parts independently from each other.

#### **Expandability**

ScanBox Series 8 can be extended by one or two rotation table working areas. This upgrade opportunity makes it possible to respond quickly and flexibly to production changes and make adjustments to increase the throughput.











	ScanBox 8160	ScanBox 8260	ScanBox 8360
Dimensions	5750 × 10150 × 3900 mm	9750 × 10150 × 3900 mm	13750 × 10150 × 3900 mm
Max. part size	6000 × 2500 mm	6000 × 2500 mm, rotation table up to Ø 3000 mm	6000 × 2500 mm, rotation table up to Ø 3000 mm
Max. part weight	unlimited	unlimited, rotation table up to 2000 kg	unlimited, rotation table up to 2000 kg
Opening width	3050 mm	3050 mm, rotation table 3400 mm	3050 mm, rotation table 3400 mm
Sensor compatibility	ATOS 5, ATOS 5X	ATOS 5, ATOS 5X	ATOS 5, ATOS 5X

## All-in-One Software

# Detailed Analysis of 3D Data

Scanning, inspection and reporting with a single source: Each ScanBox system comes with the 3D inspection software. The software is part of the ZEISS Quality Suite and manages the control of the ScanBox systems. You can import CAD data, create polygon meshes from point clouds and execute 3D inspections.

#### **Certified inspection software**

The measuring accuracy of the ZEISS software has been tested and certified by the German National Metrology Institute (Physikalisch-Technische Bundesanstalt, PTB) and the National Institute of Standards and Technology (NIST). By comparing obtained results with reference results, the software has been put in the category of lowest measurement deviations (Class 1).

#### **Parametric inspection**

The parameter-based design of the software allows every step of a process to be traced, repeated and edited. Trend analyses, statistical process control (SPC) and deformation analyses can be performed with one piece of software. In addition, it is also easy to perform serial inspections in a project and to determine statistical analysis values.

#### Free trial version

Get to know the numerous benefits of Inspect Pro – free and without any contractual obligations for 14 days.

#### **Numerous CAD formats**

Native CAD formats, such as CATIA, NX, SOLIDWORKS and Pro/E, can be imported into the software at any time.

#### **Teaching by doing**

Thanks to continuous buffering, the desired inspection steps can be transferred to subsequent parts without any programming effort.

#### **Digital assembly**

Digital assembly allows for the alignment of parts to one another and an analysis of whether they fit accurately, regardless of where the parts were manufactured.

#### **Customization**

A command recorder saves all executed operations as a Python script, which can then be repeatedly applied or adjusted for additional measurements.

The software supports the measuring and inspection process with detailed analysis and reporting functions. The results are displayed in a simple and clear manner.

# **Customer Testimonials**



# ZEISS Industrial Quality Solutions

## Your holistic technology partner

ZEISS Industrial Quality Solutions is a leading manufacturer of multidimensional metrology solutions. These include coordinate measuring machines, optical and multi-sensor systems, microscopy systems for industrial quality assurance as well as metrology software for the automotive, aircraft, mechanical engineering, plastics and medical technology industries. Innovative technologies such as 3D X-ray metrology for quality assurance complete the portfolio.

In addition, ZEISS Industrial Quality Solutions offers a broad global spectrum of customer services with ZEISS Quality Excellence Centers close to its customers. The company is headquartered in Oberkochen. Production and development sites outside Germany are located in Minneapolis in the USA, Shanghai, China and Bangalore, India.

ZEISS Industrial Quality Solutions is part of the Industrial Quality & Research segment.


Numerous services and training courses support you in your daily work with 3D measuring technology. Training courses and webinars help you to extend your knowledge about using the software and get to know more application fields for the measuring systems.

The ZEISS Quality Suite supports you with instructions, tutorials and frequently asked questions and answers. Moreover, the user forum offers a platform for mutual exchange and support.

At conferences and application-based workshops, webinars and digital demos, ZEISS directly shares process and measurement technology know-how. In addition, contractual support and services for all measuring solutions are available.


#### **Training**

ZEISS training centers offer training and eLearning courses for all levels of expertise. The training courses follow an internationally standardized concept and are implemented by our certified partners in the corresponding national language. In addition to online training courses and scheduled courses in our training centers, customer-specific on-site training courses are also available on request.



#### **Support und Service**

ZEISS provides support and services to assist you quickly and reliably if required. These are based on the following three pillars: Remote Assistance, Services and Contract Plans.



# Did ScanBox get your attention?

Contact us for a free demonstration – on site or online.

#### **ZEISS Industrial Quality Solutions**